### Big Data in Public Health

David L. Mowat

MBChB, MPH, FRCPC, FFPH

Big Data for Health Policy Workshop University of Toronto November 5<sup>th</sup>, 2014



### Example 1: Low Birth Weight

Low Birth Weight, Pre-Term and Small-for-gestational-age Rate, Peel and Ontario, 2002-2006 Combined

|   | Peel | Ontario |
|---|------|---------|
| Low birth weight rate <sup>†</sup>          | 6.9  | 6.0     |
| Pre-Term birth rate <sup>†</sup>            | 7.5  | 7.5     |
| Small-for-gestational-age rate <sup>†</sup> | 10.8 | 8.7     |

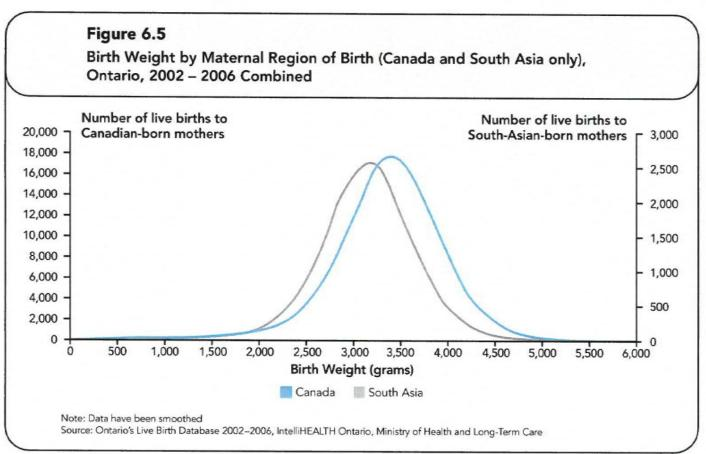
† rate per 100 live births

Source: Ontario Live Birth Database 2002-2006, IntelliHEALTH Ontario, Ministry of Health and

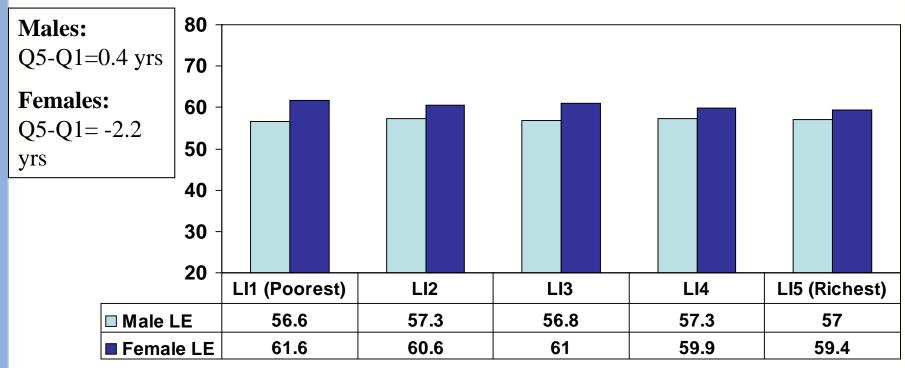
Long-Term Care



# Birth Weight by Maternal Region of Birth, Ontario



### Example 2: Remaining Life Expectancy at Age 25, by Low Income Census Tract Quintiles, Peel, 2005

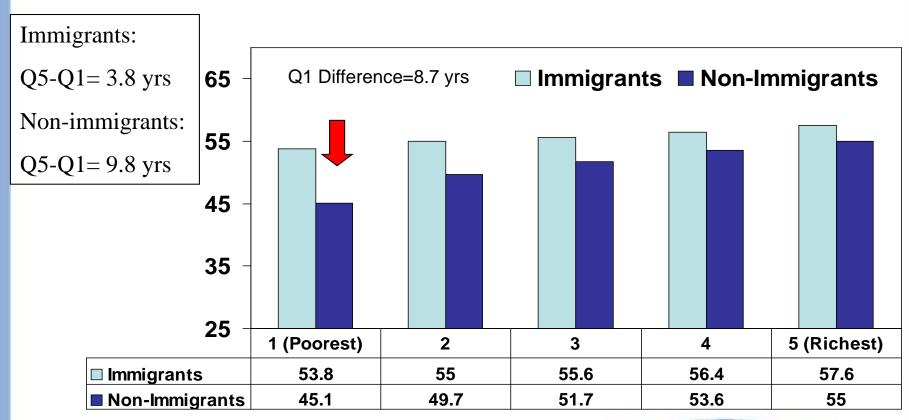


**Low Income Census Tract Quintiles** 

■ Male LE ■ Female LE



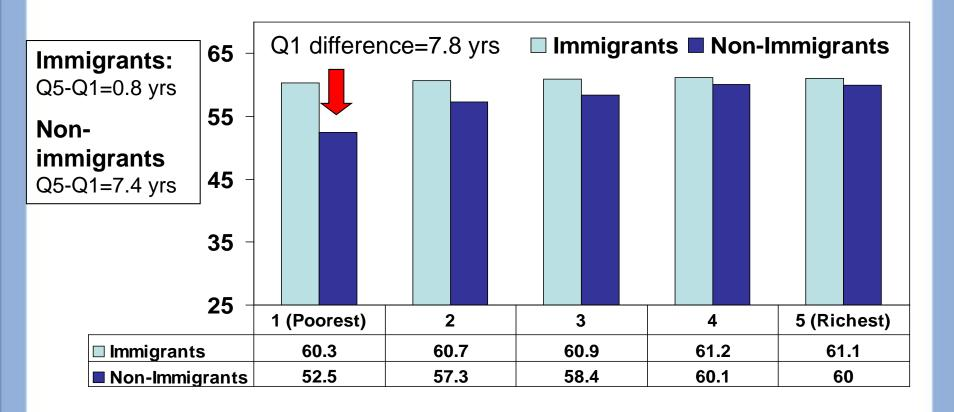
## Remaining life expectancy at age 25 by immigrant status and income adequacy quintile, Men, City of Toronto and Peel, 1991-2001



Income adequacy quintile



## Remaining life expectancy at age 25 by immigrant status and income adequacy quintile, Women, City of Toronto and Peel, 1991-2001





# Diabetes Population Risk Tool (DPoRT)

Data specific to Peel region on:

Age, ethnicity, sex,

risk factors



Validated tool (DPoRT)



- -Health care costs
- -Intervention scenarios

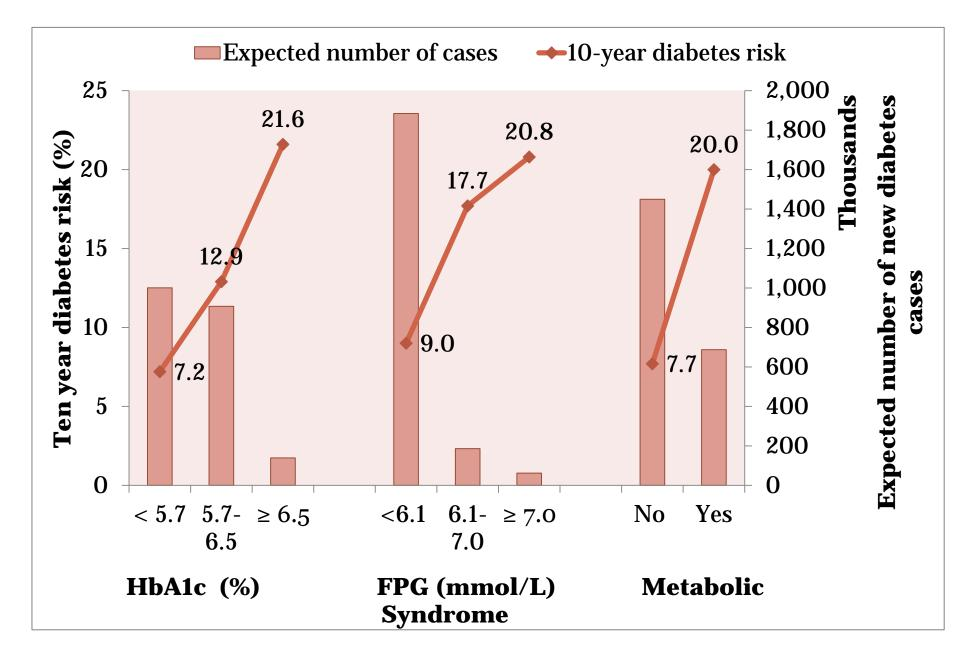


#### **CCHS Data for DPoRT**

- BMI
- Age
- Non-white ethnicity
- Hypertension

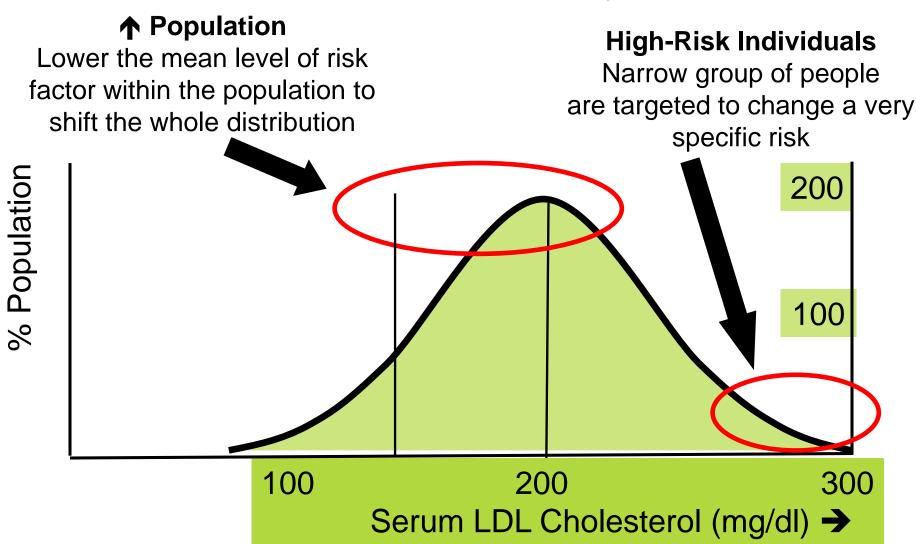
- Smoking (M)
- Heart Disease (M)
- Immigrant (F)
- Post-secondary education





Rosella L.C., et al. Implications of Clinical Targets for Diabetes Prevention. Annals of Epidemiology 2013; 23(9):587-588.

# Sick Individuals and Sick Populations: Sir Geoffrey Rose



### The PAF of Walkability for Diabetes

The overall PAF is 16.2%

| Men       |           | Women     |           |  |
|-----------|-----------|-----------|-----------|--|
| Recent    | Long-term | Recent    | Long-term |  |
| Immigrant | Resident  | Immigrant | Resident  |  |
| 19.9      | 16.1      | 24.8      | 13.7      |  |
| Overall   |           |           |           |  |
| 16.2      |           |           |           |  |



### Some Lessons

- large-scale sample survey data
  - limitations imposed by sample size
  - definitional issues
  - continuity
- administrative databases
  - definitional issues
  - linking elements
- quality
- public health-academic partnerships

